Blueain by

MODEL BLMI-500AD

MODULAR

Perfectly Crafted Cubes Every Time, Keeping Your Beverages and Events Cool and Refreshing.









Produces up to 530 lbs of ice daily

Units produce individual crescent ice cubes.



Durable stainless steel cabinet and evaporator

with removable air filter.



Easy cleaning system

How to disassemble for cleaning follow this youtube link: https://www.youtube.com/watch?v=J_G45cNlfks



Digital Self Diagnostic System

Power switch is accessible without panel removal





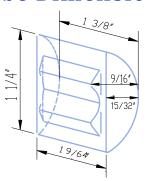
Service

- Panels easily removed and all components accessible for service.
- Removable/cleanable air filters.
- Allow 6" (15cm) clearance at rear, sides, and top for proper air circulation and ease of maintenance/service.

Plumbing

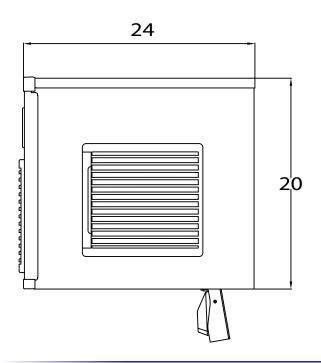
- Icemaker Water Supply Line: Minimum 3/8" Nominal DI Copper Water Tubing or Equivalent
- Icemaker Drain Line: Minimum 3/4" Nominal ID Hard Pipe or Equivalent

Cube Dimensions



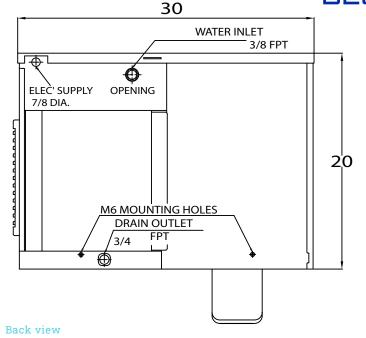
Approximate Size in inches, image not to scale.

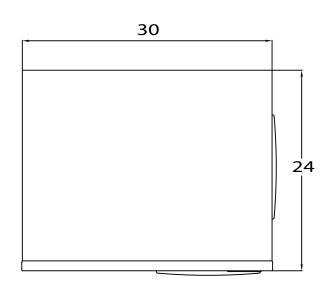
Front view



Side view

BLUENIX





Ice Production Air / Water Temp **Per Cycle** Lbs. per 24 hrs Lbs 70°/50°F 90°/70°F Cubes 9.18lbs 432 530lbs 417lbs Air 90°F / Water 70°F **KWH** Portable Water Gal. per 100 lbs. per 100lbs 5.97 kWh 11.7 gal

Min. Circuit
Amperage

Voltage
V/HZ/PH

Shipping
Weight

Refrigerant

Air-Cooled

14

15v/60/1

161 lbs / 73 kg

Operating Limits

Top view

Ambient Temp Range: 45 - 100° F

Water Temp Range: 45 - 90° F

Water Pressure: 30 - 100 PSIG

Voltage Range: 100 - 130V

BLUE AIR has right to change specifications without further notice.



This product may exprose you to chemicals including Diisononyl Phthalate(DINP), which is known to the State of California to cause cancer. For more information go to www.P65War nings.ca.gov.





orders@blueairfse.com



1.886.677.8500